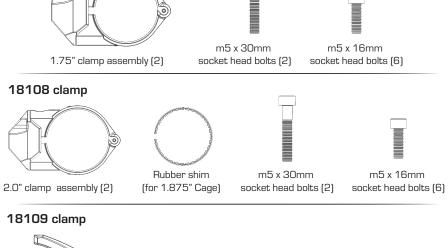
18017,18018,18019 INSTALLATION MANUAL

PARTS LIST A - Mirror assembly - For all SKUS Left Mirror 18107 clamp 1.75" clamp assembly (2) 18108 clamp



m8 x 30mm

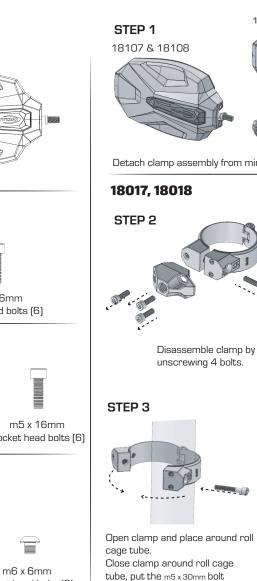
socket head bolts (4) socket head bolts (2)

Stainless steel

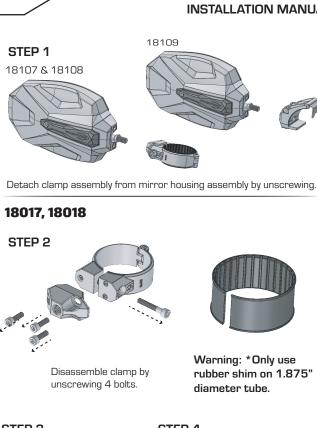
hook

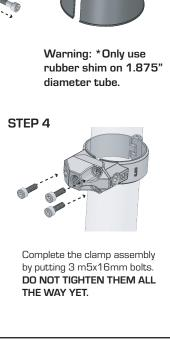
Pro-fit and Profiled

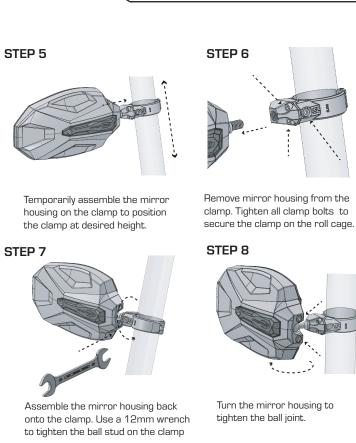
clamp assembly (2)

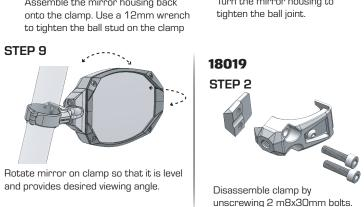


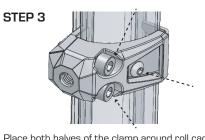
through the hole.



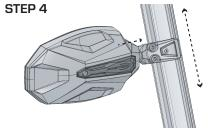




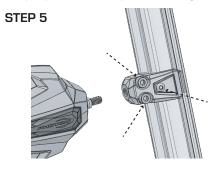




Place both halves of the clamp around roll cage tube. Complete the clamp assembly by tightening bolts. **DO NOT TIGHTEN THEM ALL THE WAY YET.**



Temporarily assemble the mirror housing on the clamp to position the clamp at desired height.



Remove mirror housing from the clamp. Tighten all clamp boltst

STEP 6 see STEP 7 - 9