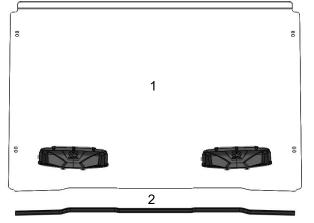


Installation & Operations Manual Honda Pioneer 700 Vented Windshield



Kit Contents:



- 1. Windshield with Vents
- 5 🥜 🛛 💿 4

3

6

- Windshield with vents
 90° bulb Gasket (45")
- 3. 1.75 plastic Clamp (4)
- 4. 1/4 20 Flange Nut (4)
- 5. Bolt (4)
- 6. Backing Plate (4)

For item part numbers refer to the appendix at the back of these instructions.

Installation Information:

This product does not require any modifications to your vehicle. Please familiarize yourself with all the steps before beginning assembly.

Compatibility Info:

This windshield is designed to work with other Seizmik branded Accessories for the Honda Pioneer as well as OEM Honda hard tops. Please note Seizmik cannot guarantee fitment with other branded aftermarket products. Please research installation details on our products and others when trying to combine different branded accessories.

Seizmik makes Windshields, Mirrors, Door Kits, Light Bars, Hood Racks, and other great accessories for UTV's to maximize the vehicles usefulness. To help you do what you do better.

If you have any questions, comments, need assistance, or are missing parts, please call 1-866-838-3366 between 9:00AM and 5:00PM EST. Or email us at <u>service@seizmik.com</u>. Visit <u>www.seizmik.com</u> for more information on our products.

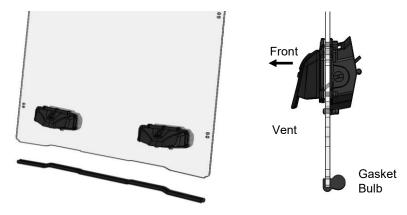


Installation:

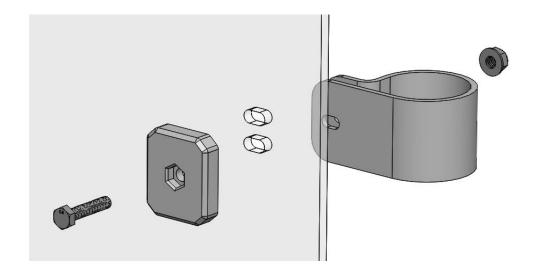


1. Peel plastic 4"back on bottom of windshield. Remove completely after windshield is fully installed.

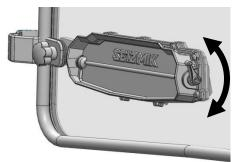
3. Snap 2 clamps on each side of the roll cage and 2 across the top with the flanges facing forwards. Insert bolt through backing plates and windshield and loosely install nuts on all 6 clamps. Adjust windshield as needed and tighten nuts.

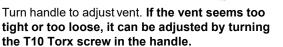


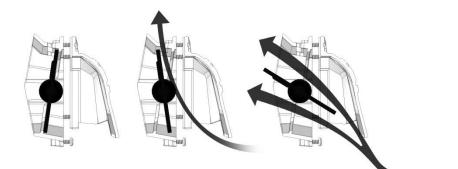
2. Push the gasket on the bottom of the windshield with the bulb section oriented as shown



VENT OPERATION:







The vent has 3 positions: Closed, Defog, and open.



Item #	Part#	Honda Pioneer 700 Vented Windshield (25033) Description
2	54 SW-90245	90° Bulb Gasket 45"
3	54 SW-90246	1.75 plastic Clamp
4	54 SW-90242	¼ 20 Flange Nut
5	54 SW-90243	¼ 20 x 1¼ flange bolt
6	54 SW-90219	Plastic backing plate
	54 SW-90156	Vent/scoop
	54 SW-90157	Louver Assembly
	54 SW-90158	Vent gasket
	54 SW-90159	6-20 x .75 screw

